CR221PURF / CR222PURF / CR228PURF S Plan Wireless Pack

Page 1 of 1

Wiring Diagram

Components:

1 x 2 Channel Wireless Programmer

1 x 2 Port Motorised Valve

1 x Wireless Room Thermostat

1 x Wiring Centre





CAUTION!

Consult the boiler installation instructions before wiring!

Boiler manufacturers wiring schematics may vary:

- A permanent power supply may be required
- An overrun function may be required
- A volt-free signal from the motorised valves limit switches may be required

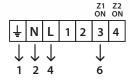
SPUR FUSED @ 3A



R27-RF

Wireless Programmer

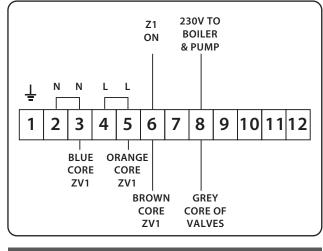




RFR

Room Thermostat

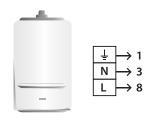




HEATING VALVE (ZV1)



WIRING CENTRE



BOILER



PUMP

